

April 1 to June 30, 2017 (Q1) LHIN Report

July 2017

Contents

| 1. | INTRODUCTION | 3 |
|----|---|----|
| 2. | ONTARIOMD AND LOCAL HEALTH INTEGRATION NETWORKS | |
| 3. | ONTARIOMD PRODUCTS AND SERVICES | |
| 4. | PROOF OF CONCEPTS 2017-18 | 8 |
| 5. | TABLES BY VENDOR AND LHIN VIEW | 11 |
| | Table 1: Physician by OntarioMD Certified EMR Offering per product / service | 11 |
| | TABLE 2: PRODUCT PENETRATION BY COMMUNITY-BASED FAMILY PHYSICIANS AND SPECIALISTS BY LHIN | |
| | TABLE 3: PRODUCT PENETRATION BY COMMUNITY-BASED FAMILY PHYSICIANS AND SPECIALISTS BY LHIN | |
| | TABLE 4: PRODUCT PENETRATION BY COMMUNITY-BASED FAMILY PHYSICIANS AND SPECIALISTS BY LHIN | |
| | TABLE 5: PRODUCT PENETRATION BY COMMUNITY-BASED FAMILY PHYSICIANS AND SPECIALISTS BY LHIN | |
| | Table 6: Product Penetration by Community-Based Family Physicians and Specialists by LHIN | 14 |
| 6. | APPENDICES | 16 |
| | 1.1 APPENDIX A: LHIN 1 – ERIE ST. CLAIR | 16 |
| | 1.2 APPENDIX B: LHIN 2 – SOUTH WEST | 18 |
| | 1.3 APPENDIX C: LHIN 3 – WATERLOO WELLINGTON | 20 |
| | 1.4 APPENDIX D: LHIN 4 – HAMILTON NIAGARA | 22 |
| | 1.5 APPENDIX E: LHIN 5 – CENTRAL WEST | 24 |
| | 1.6 APPENDIX F: LHIN 6 – MISSISSAUGA HALTON | 26 |
| | 1.7 APPENDIX G: LHIN 7 – TORONTO CENTRAL | 27 |
| | 1.8 APPENDIX H: LHIN 8 – CENTRAL | |
| | 1.9 APPENDIX I: LHIN 9 – CENTRAL EAST | |
| | 1.10 Appendix J: LHIN 10 – South East | |
| | 1.11 Appendix K: LHIN 11 – Champlain | |
| | 1.12 APPENDIX L: LHIN 12 – NORTH SIMCOE MUSKOKA | |
| | 1.13 APPENDIX M: LHIN 13 – NORTH EAST | |
| | 1.14 APPENDIX N: LHIN 14 – NORTH WEST | 40 |

1. Introduction

The purpose of this report is to provide OntarioMD's partners and stakeholders with a regular update on the provincial view of community-based family physicians' and community specialists' adoption and optimized use of certified electronic medical records (EMRs) and other digital health services integrated with certified EMRs. This report does not include information about EMR adoption by nurse practitioners or other health care service providers.

EMR adoption by community-based physicians and specialists has been one of the most successful digital health initiatives in Ontario to date. By helping physicians become more proficient EMR users, OntarioMD helps realize the full potential of EMRs to enhance patient care and enable even more widespread health system benefits.

EMRs are an important foundation for realizing the provincial vision for a comprehensive electronic health record (EHR) for all Ontarians.

2. OntarioMD and Local Health Integration Networks

OntarioMD is focused on the delivery of digital health care and works closely, and in partnership, with other health care organizations across the province including the 14 Local Health Integration Networks (LHINs) across the province. Our regional Practice Advisors take an integrated approach to working with physician practices, being mindful of their precious time, to bundle product deployment and change management services on behalf of the LHINs for efficient visits to practices.

What We Do

- Connect physician practices in Ontario to access provincial applications such as OntarioMD's Health Report Manager (HRM), eNotifications, eConsult and the Ontario Laboratories Information System (OLIS) to inform clinical decisions
- Provide physicians with advice, guidance and EMR practice enhancement support to optimize their EMR use through experienced Practice Advisors located across Ontario, the Peer Leader Program and the EMR Practice Enhancement Program (EPEP)
- Deliver a trusted EMR certification and vendor management program that assesses, monitors and manages EMR vendors and their products for compliance with the Ontario EMR Specifications—so family physicians don't have to

3. OntarioMD Products and Services

OntarioMD products and services are provincial digital health assets aligned to provincial priorities such as the *Patients First Act*. Enabling the flow of patient information directly to OntarioMD-certified EMRs supports the four pillars of the *Patients First* strategy:

- Improve access providing faster access to the right care.
- Connect services delivering better coordinated and integrated care in the community, closer to home.
- **Support people and patients** providing the education, information and transparency they need to make the right decisions about their health.
- Protect our universal public health care system making evidence-based decisions on value and quality, to sustain the system for generations to come.

OntarioMD receives funding from the Ministry of Health and Long-Term Care (MOHLTC) with a mandate to support connectivity interoperability, and integration of EMRs with the digital health delivery system more broadly.



Health Report Manager (HRM) is an award-wining digital health solution developed by OntarioMD. It improves communication among health care providers by enabling physicians and practices using an OntarioMD-certified electronic medical record (EMR) to securely receive patient reports electronically from hospitals and other health care facilities directly into their EMRs. By eliminating paper reports, HRM makes report delivery safer and more secure while saving time and money for both hospitals and specialty facilities that send reports as well as the physician practices that receive them.

Thousands of physicians in the 14 LHINs across Ontario are now receiving reports, eNotifications and Ontario Telemedicine Network telehomecare reports, benefitting from the security, scalability, ease, and speed of HRM report delivery to follow up with their patients and continue appropriate treatment. In LHINs 13 and 14, clinicians are transitioning from the Physician Office Integration (POI) Project to HRM so their clinicians can receive hospital and specialty clinic reports not only from their own LHINs, but from hospitals and specialty clinics across Ontario where their patients have received care.

OntarioMD is leading the expansion and continuous enhancement of HRM across the province in collaboration with the LHINs and other delivery partners. To sign up for HRM, email report.manager@ontariomd.com.

eNOTIFICATIONS

Sent through HRM, eNotifications alert physicians and their practices in real time when a patient has been discharged from an emergency department, or admitted or discharged from an in-patient unit. eNotifications help improve communications and care coordination between hospitals and family physicians, especially with respect to hospital visits of complex care patients. eNotifications also support Health Links by enabling faster and safer follow-up treatment, and potentially reducing hospital readmissions. Physicians already connected to HRM will automatically receive eNotifications. eNotifications have been recognized by Accreditation Canada as a Leading Practice.

OntarioMD is leading the expansion of eNotifications to primary care across the province and works collaboratively with Health Shared Services Ontario (formerly the Ontario Association of Community Care Access Centres), Community Care Access Centres (CCACs) and LHINs towards enabling hospitals to send eNotifications.



OntarioMD is Ontario's EMR certification body and manages the EMR Certification Program. Certified EMRs are a mandatory requirement for physician practices to access provincial digital health applications such as HRM, eNotifications and OLIS. Over 14,000 physicians use OntarioMD-certified EMR products. The EMR Certification Program continuously evolves certified EMRs, taking into account the future of digital health in Ontario and the rest of Canada. It also helps physician practices leverage new EMR functionality that leads to their optimized use of a certified EMR. For more inofmation, email emr@ontariomd.com.



The EMR Practice Enhancement Program (EPEP) is a provincial change management service designed to help physicians enhance their EMR skills and efficiency to improve clinical and practice outcomes. No matter the current level of EMR skill, EPEP offers a current state analysis of EMR use, practice workflow and data quality to help physicians move beyond data capture and use information to improve patient care and practice efficiency to a desired level of EMR maturity.

EPEP is based on OntarioMD's <u>EMR Maturity Model</u>, an evidence-based framework for measuring, understanding and enhancing EMR use. The program provides hands-on support from Practice Advisors, who are expert EMR users, to create an enhancement plan, enriched with quality improvement methodology, that reflects unique practice priorities, leading to improved workflow, efficiency and patient care.

To get started with EPEP, physicians are encouraged to complete an EMR Progress Assessment (EPA). The EPA is a survey designed to help physicians identify their current EMR skill level and areas in which they would like to improve. Email **epep@ontariomd.com** for more information or to request a consultation.



OntarioMD's Peer Leader Program is a regional network of physicians, nurses and clinic managers across the province who are expert users of OntarioMD-certified EMRs. They support physician practices to realize increasing clinical value from their EMRs. The Peer Leader Program has been primarily funded by Canada Health Infoway.

Peer Leaders provide consulting services to physician practices that can lead to more efficient EMR use and workflow, optimization of existing EMR functions and access to additional ones, improved clinical decision support, and much more. They also provide guidance to OntarioMD on physician practice perspectives and priorities with regards to the development of innovation and enhancements to current OntarioMD programs. They are highly skilled thinkers in advanced EMR use, moving health system policy to practice, and quality improvement. Contact peer.leader.program@ontariomd.com to request a Peer Leader.



OntarioMD is leading the deployment of OLIS to physician practices on behalf of eHealth Ontario. OLIS is a system that connects hospitals, community laboratories, public health laboratories and practitioners to facilitate the secure electronic exchange of laboratory test orders and results. Clinicians using an OntarioMD-certified EMR can access the latest lab results for their patients or perform patient queries. To sign up for OLIS, email support@ontariomd.com.

OntarioMD is working with Canada Health Infoway and eHealth Ontario on OLIS Practitioner Query (OLIS PQ). OLIS PQ provides an integrated laboratory feed (over 90% of all lab results in Ontario) to an EMR.



In addition to its digital health products and services, OntarioMD's teams of Practice Advisors cover all LHINs and provide change management services to integrate physician practices with new digital health technology. They assist physicians to navigate and successfully complete various enrolment processes, understand subscription agreements and are at the service of physician practices to address their needs.



OntarioMD provides privacy, security and legal expertise to physician practices to educate them about their role and responsibilities as Health Information Custodians under the Personal Health Information Protection Act (PHIPA). Privacy and security tools and resources are available to all physicians and are regularly updated to address emerging technology or new cyberthreats.



EMR: EVERY STEP CONFERENCE

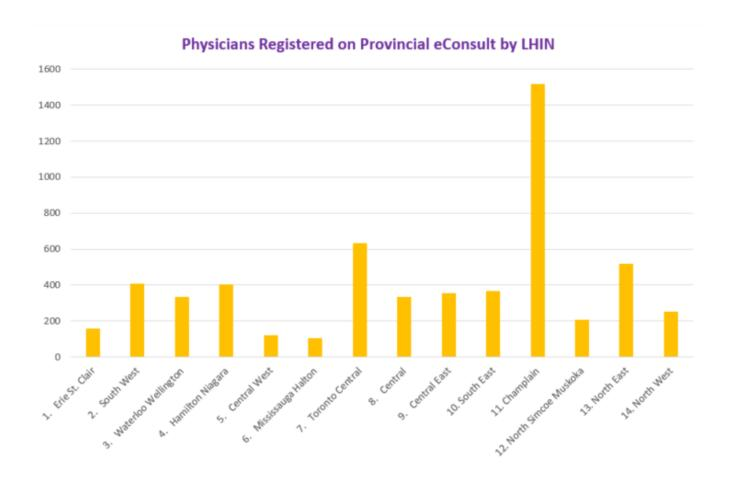
The EMR: Every Step Conference is OntarioMD's flagship conference and Canada's largest EMR conference series focused on educating physician practices on realizing the full benefits of a certified EMR. Since 2012, over 4,000 attendees have participated in the conference series. Two conferences are held every year across Ontario. Past conference locations have included Ottawa, Toronto and London. To learn more, visit ontariomd.ca or contact omd.events@ontariomd.com.

4. Proof of Concepts 2017-18



eConsult gives family physicians, nurse practitioners and specialists the ability to engage in a secure electronic dialogue, improving patient care by reducing unnecessary referrals to specialists for inperson diagnosis and treatment.

OntarioMD has partnered with the Ontario Telemedicine Network (OTN) and the Champlain BASE eConsult service to implement a phased Provincial eConsult Initiative. The initiative is currently in pilot phase and continues to recruit a limited number of family physicians in all LHINs. The number of specialists who can participate is unlimited. To sign up for eConsult, email eConsult@ontariomd.com.



OntarioMD will continue managed expansion of eConsult with its LHIN partners across all LHINs. Work to scale up operational processes to support provincial expansion will continue.

Over the course of the last fiscal year (to March 31, 2017), OntarioMD successfully completed the eConsult EMR Integration proof of concept (PoC) in collaboration with eHealth Ontario and OTN. The eConsult EMR Integration will complement physician workflow when using eConsult and will promote increased adoption by EMR users. The goal is to enable EMRs to connect to the provincial digital health fabric by leveraging provincial assets.

QHR Technologies and OSCAR EMR were selected through a competitive procurement to participate in the PoC. Approximately 40 physicians (referrers and specialists) are participating and have gone live on the Accuro and OSCAR EMRs. The learnings from the PoC are being compiled and OntarioMD will publish the Specification for eConsult EMR Integration over the course of this fiscal year.



OntarioMD is leading an initiative that will demonstrate continuous improvement in the clinical value of EMRs through the EMR Physician Dashboard. The EMR Physician Dashboard is a priority for all LHINs. The EMR Physician Dashboard provides a framework for real-time access to an introductory set of high-value provincial indicators from Health Quality Ontario (HQO), the Canadian Institute for Health Information (CIHI) and the Association of Family Health Teams of Ontario (AFHTO), along with indicators to improve management of physician practices such as the percentage of eligible patients within a roster who've been screened for colorectal cancer. Physicians will see these population health indicators at a glance and can develop action plans.

OntarioMD is currently working with TELUS Health and OSCAR EMR and over 100 physicians using the Dashboard. The Proof of Concept wrapped up on March 31, 2017. A Benefits Evaluation and Final Report are being drafted to summarize key findings and recommendations for consideration in broader provincial planning. Q1 2017 was focused on planning for subsequent phases. Moving forward, the Dashboard will be focused on also providing high priority indicators such as opioid use and prescribing, mental health and palliative care.



OntarioMD was tasked with the development of a business case for a provincial eReferral service. eReferral enables primary care clinicians to electronically refer their patients to specialists. eReferral facilitates communication between clinicians, the scheduling of appointments, and the transfer of patient records. In collaboration with provincial delivery partners and the LHINs as represented by the Pan-LHIN Referral Management Working Group. OntarioMD prepared a comprehensive submission for

an eReferral business case aligned with plans in the 2017 provincial budget to expand the eReferral service to patients in additional LHINs. This was prepared for the MOHLTC in Q4. This submission is available for reference on the OntarioMD website.

5. Tables by Vendor and LHIN View

Table 1: Physician by OntarioMD Certified EMR Offering per product / service

| OntarioMD-Certified EMR Vendor | Physicians Live on a Certified EMR | | | HRM | | eNotifications | Physicians Connected to | | |
|-----------------------------------|------------------------------------|-------|---------|--------|-------|----------------|-------------------------|-------|-------------------|
| 75.1461 | FP* | SP** | Unknown | Total | FP | SP | Live | | OLIS ¹ |
| ABELSoft Corporation | 196 | 261 | 18 | 475 | 52 | 59 | 111 | 50 | 387 |
| Alpha Global iT Inc. | 54 | 14 | | 68 | 31 | 6 | 37 | 31 | 61 |
| Canada Health Systems Inc. | 317 | 112 | 14 | 443 | 154 | 49 | 203 | 137 | 326 |
| Indivica Inc. | 342 | 60 | 2 | 404 | 255 | 45 | 300 | 241 | 87 |
| OSCAR EMR | 1,412 | 734 | 10 | 2,156 | 629 | 255 | 884 | 535 | 706 |
| P&P Data Systems Inc. | 488 | 89 | 7 | 584 | 112 | 9 | 121 | 97 | 322 |
| QHR Technologies Inc. | 1,697 | 1,479 | 150 | 3,326 | 957 | 701 | 1,658 | 896 | 2,809 |
| TELUS | 5,398 | 1,167 | 89 | 6,654 | 3,198 | 466 | 3,664 | 2,880 | 5,188 |
| YES Medical Systems | 10 | 33 | 6 | 49 | 3 | 12 | 15 | 9 | 46 |
| York-Med Systems Inc. | 45 | 66 | 1 | 112 | 10 | 18 | 28 | 14 | 86 |
| Total | 9,959 | 4,015 | 297 | 14,271 | 5,401 | 1,620 | 7,021 | 4,890 | 10,018 |

¹ Source: eHealth Ontario

^{*} FP = Community-based Family Physicians

^{**} SP = Community-based Specialists

Table 2: Product Penetration by Community-Based Family Physicians and Specialists by LHIN

| LHIN | No. of Physi | cians particip | oating in provi | ncial produc | et / service1 | Estimated number of FP and SP ³ | | | FP Penetration | |
|--------------------------|--------------|----------------|-----------------|--------------|---------------------|--|-----------------|--------|----------------|--|
| E11111 | FP | SP | Not Known | Total | Change ² | FP | SP ⁵ | Total | % | |
| 1. Erie St. Clair | 322 | 193 | 13 | 528 | 14 | 440 | 467 | 907 | 73% | |
| 2. South West | 753 | 238 | 11 | 1,002 | 31 | 854 | 1,199 | 2,053 | 88% | |
| 3. Waterloo Wellington | 561 | 194 | 8 | 763 | 18 | 645 | 546 | 1,191 | 87% | |
| 4. Hamilton Niagara | 951 | 451 | 13 | 1,415 | 14 | 1,126 | 1,716 | 2,842 | 84% | |
| 5. Central West | 487 | 225 | 18 | 730 | 4 | 607 | 492 | 1,099 | 80% | |
| 6. Mississauga Halton | 802 | 293 | 17 | 1,112 | 24 | 1,019 | 938 | 1,957 | 79% | |
| 7. Toronto Central | 1,316 | 698 | 35 | 2,049 | 31 | 1,647 | 3,852 | 5,499 | 80% | |
| 8. Central | 1,212 | 594 | 28 | 1,834 | 17 | 1,611 | 1,523 | 3,134 | 75% | |
| 9. Central East | 998 | 409 | 20 | 1,427 | 47 | 1,174 | 1,108 | 2,282 | 85% | |
| 10. South East | 482 | 76 | 11 | 569 | 7 | 526 | 631 | 1,157 | 92% | |
| 11. Champlain | 1,284 | 443 | 18 | 1,745 | 37 | 1,517 | 1,928 | 3,445 | 85% | |
| 12. North Simcoe Muskoka | 379 | 128 | 6 | 513 | 0 | 419 | 348 | 767 | 90% | |
| 13. North East | 441 | 98 | 6 | 545 | 12 | 572 | 422 | 994 | 77% | |
| 14. North West | 225 | 74 | 3 | 302 | 6 | 279 | 194 | 473 | 81% | |
| Total | 10,222 | 4,118 | 297 | 14,6574 | 279 | 12,436 | 15,364 | 27,800 | 82% | |

¹ Includes physicians participating in the EMR Adoption Program, HRM and OLIS
² Change since end of Q4 (March 31, 2017). Reflects physicians who may have withdrawn, or moved LHIN boundaries during the reporting period and where LHIN information was unavailable from the data source

³ Source: OPHRDC (Ontario Physician Human Resource Data Centre) 2015

⁴ Includes physicians where LHIN information was unavailable

⁵ Includes community and hospital based specialists

Table 3: Product Penetration by Community-Based Family Physicians and Specialists by LHIN

| LHIN | Р | hysicians LI | /E on HRM | |
|--------------------------|-------|--------------|-----------|---------------------|
| | FP | SP | Total | Change ¹ |
| 1. Erie St. Clair | 214 | 73 | 287 | 9 |
| 2. South West | 402 | 62 | 464 | 21 |
| 3. Waterloo Wellington | 397 | 63 | 460 | 17 |
| 4. Hamilton Niagara | 342 | 131 | 473 | 35 |
| 5. Central West | 284 | 128 | 412 | 26 |
| 6. Mississauga Halton | 503 | 141 | 644 | 19 |
| 7. Toronto Central | 579 | 265 | 844 | 28 |
| 8. Central | 699 | 261 | 960 | 47 |
| 9. Central East | 664 | 226 | 890 | 27 |
| 10. South East | 333 | 24 | 357 | 10 |
| 11. Champlain | 644 | 181 | 825 | 50 |
| 12. North Simcoe Muskoka | 316 | 76 | 392 | 0 |
| 13. North East | 94 | 9 | 103 | 5 |
| 14. North West | 0 | 0 | 0 | 0 |
| Total | 5,471 | 1,640 | 7,111 | 294 |

¹Change since end of Q4 (March 31, 2017). Reflects physicians who may have withdrawn, or moved LHIN boundaries during the reporting period and where LHIN information was unavailable from the data source

Table 4: Product Penetration by Community-Based Family Physicians and Specialists by LHIN

| LHIN | Physicians Using el | Notifications |
|--------------------------|---------------------------|---------------------|
| | Total | Change ¹ |
| Erie St. Clair | 246 | 9 |
| 2. South West | 324 | 45 |
| 3. Waterloo Wellington | 350 | 20 |
| 4. Hamilton Niagara | 246 | 56 |
| 5. Central West | 264 | 34 |
| 6. Mississauga Halton | 469 | 40 |
| 7. Toronto Central | 645 | 51 |
| 8. Central | 721 | 59 |
| 9. Central East | 614 | 60 |
| 10. South East | 218 | 27 |
| 11. Champlain | 567 | 117 |
| 12. North Simcoe Muskoka | 313 | 4 |
| 13. North East | 87 | 1 |
| 14. North West | - | - |
| Total | 4,757 ² | 523 |

¹ Change since end of Q4 (March 31, 2017). Reflects physicians who may have withdrawn, or moved LHIN boundaries during the reporting period and where LHIN information was unavailable from the data source

² Includes physicians where LHIN information was unavailable;

Table 5: Product Penetration by Community-Based Family Physicians and Specialists by LHIN

| LHIN | Physicians Con | nected to OLIS |
|--------------------------|----------------------------|---------------------|
| LHIN | Total ¹ | Change ² |
| 1. Erie St. Clair | 363 | 0 |
| 2. South West | 834 | 94 |
| 3. Waterloo Wellington | 438 | 62 |
| 4. Hamilton Niagara | 1,018 | -13 |
| 5. Central West | 469 | 18 |
| 6. Mississauga Halton | 733 | 0 |
| 7. Toronto Central | 1,454 | 15 |
| 8. Central | 1,116 | 61 |
| 9. Central East | 913 | 93 |
| 10. South East | 412 | -21 |
| 11. Champlain | 1,233 | 92 |
| 12. North Simcoe Muskoka | 379 | -21 |
| 13. North East | 418 | 18 |
| 14. North West | 148 | 5 |
| Total | 10,078 ³ | 399 |

¹Source: eHealth Ontario

Table 6: Product Penetration by Community-Based Family Physicians and Specialists by LHIN

| LHIN | Physicians on e | Consult |
|--------------------------|--------------------|---------------------|
| LHIN | Total | Change ¹ |
| 1. Erie St. Clair | 159 | 34 |
| 2. South West | 408 | 101 |
| 3. Waterloo Wellington | 332 | 87 |
| 4. Hamilton Niagara | 405 | 181 |
| 5. Central West | 123 | 51 |
| 6. Mississauga Halton | 103 | 16 |
| 7. Toronto Central | 632 | 134 |
| 8. Central | 333 | 47 |
| 9. Central East | 353 | 75 |
| 10. South East | 365 | 69 |
| 11. Champlain | 1,516 ² | 64 |
| 12. North Simcoe Muskoka | 209 | 35 |
| 13. North East | 517 | 64 |
| 14. North West | 251 | 40 |
| Total | 5,706 | 998 |

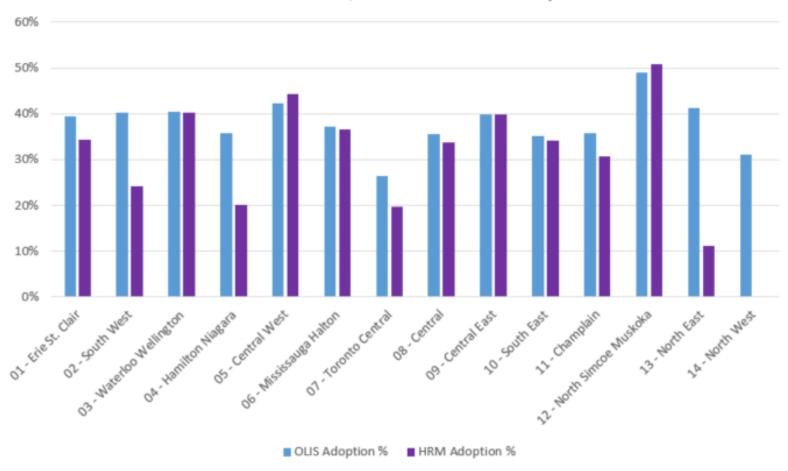
¹ Change since end of Q4 (March 31, 2017). Reflects physicians who may have withdrawn, or moved LHIN boundaries during the reporting period and where LHIN information was unavailable from the data source

²Change since end of Q4 (March 31, 2017). Reflects physicians who may have withdrawn, or moved LHIN boundaries during the reporting period and where LHIN information was unavailable from the data source;

³Includes physicians where LHIN information was unavailable

² Includes physicians using Champlain BASE eConsult in Mississauga Halton LHIN and other LHINs

Provincial Product/Service Penetration by LHIN



6. Appendices

Definitions:

LHIN Penetration: The % of eligible physicians or hospitals using provincial product/service; The % penetration for all LHINs is based on the denominator of 27,800 eligible physicians across all LHINs.

Ontario Average: Average % of eligible physicians or hospitals using product across all LHINs

1.1 Appendix A: LHIN 1 – Erie St. Clair

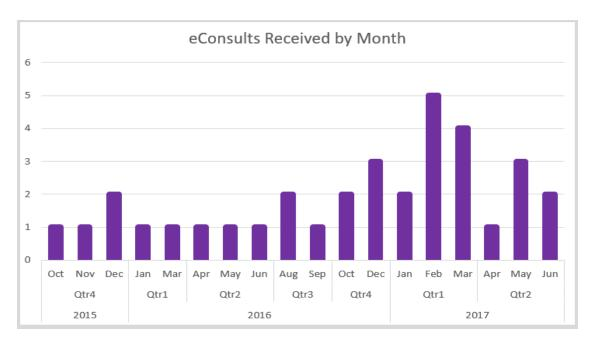
| LHIN 1 - Provincial Product/Service % Penetration | | | | | |
|---|-----|----|-----|--|--|
| Product LHIN 1 Ontario Penetration Change Average | | | | | |
| eNotifications (Hospitals) | 57% | | 15% | | |
| HRM (Physicians) | 34% | 1% | 30% | | |
| HRM (Hospitals) 100% 79% | | | | | |
| OLIS (Physicians)* | 39% | 0% | 38% | | |

| LHIN 1- Physicians by OntarioMD-Certified Vendor/Service | | | | | |
|--|-------------------------------------|----------|-----------------------------|-----|--|
| OntarioMD Certified Vendor | Physicians Live on Certified EMR | HRI | OLIS* Access Through EMR | | |
| | | Enrolled | Live | | |
| ABELSoft Corporation | 29 | 4 | 4 | 20 | |
| Alpha Global iT Inc. | 5 | 3 | 3 | 5 | |
| Canada Health Systems Inc. | 9 | 3 | 3 | 4 | |
| Indivica Inc. | 1 | 1 | 1 | 1 | |
| OSCAR EMR | 32 | 8 | 6 | 10 | |
| P&P Data Systems Inc. | 4 | 3 | | 1 | |
| QHR Technologies Inc. | 204 | 130 | 128 | 134 | |
| TELUS | 208 | 147 | 128 | 166 | |
| YES Medical Systems | 8 | 5 | 5 | 8 | |
| York-Med Systems Inc. | 10 | 7 | 6 | 8 | |
| Total | 510 | 311 | 284 | 357 | |

^{*}Source: eHealth Ontario

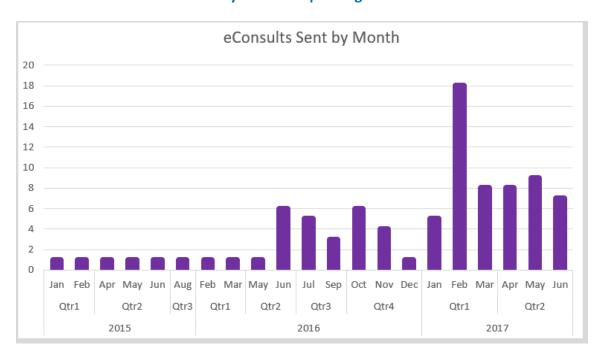


Number of eConsults Received by LHIN 1 Specialists on OTN eConsult*



^{*}Includes eConsults from Requesting Clinicians from inside and outside the LHIN

Number of eConsults Sent by LHIN 1 Requesting Clinicians on OTN eConsult**



^{**}Includes eConsults sent to Specialists inside and outside the LHIN

1.2 Appendix B: LHIN 2 – South West

| LHIN 2 - Provincial | | | |
|---------------------------|--------------------|--------|--------------------|
| Product | LHIN 2 Penetration | Change | Ontario Average |
| eNotification (Hospitals) | 34% | | 15% |
| HRM (Physicians) | 24% | 1% | 30% |
| HRM (Hospitals) | 100% | | 79% |
| OLIS (Physicians)* | 40% | 4% | 38% |

| LHIN 2- Physicians by OntarioMD-Certified Vendor/Service | | | | | |
|--|-------------------------------------|----------|-----------------------------|-----|--|
| OntarioMD Certified Vendor | Physicians Live on Certified EMR | H | OLIS* Access Through EMR | | |
| | | Enrolled | Live | | |
| ABELSoft Corporation | 17 | 3 | 2 | 22 | |
| Alpha Global iT Inc. | | | | | |
| Canada Health Systems Inc. | 8 | 1 | 1 | 9 | |
| Indivica Inc. | | | | | |
| OSCAR EMR | 74 | 27 | 25 | 23 | |
| P&P Data Systems Inc. | 3 | | | 5 | |
| QHR Technologies Inc. | 337 | 172 | 166 | 326 | |
| TELUS | 535 | 292 | 268 | 435 | |
| YES Medical Systems | 2 | · | | 1 | |
| York-Med Systems Inc. | 16 | 2 | 2 | 5 | |
| Total | 992 | 497 | 464 | 826 | |

^{*}Source: eHealth Ontario

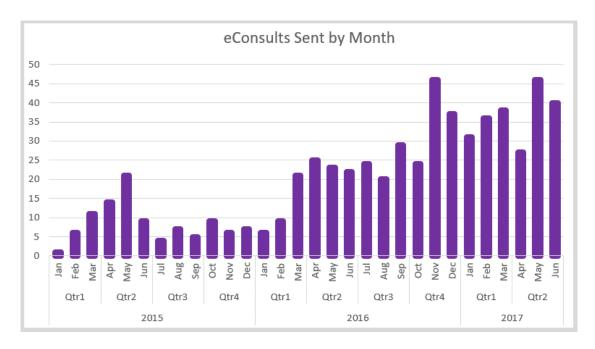


Number of eConsults Received by LHIN 2 Specialists on OTN eConsult*



^{*}Includes eConsults from Requesting Clinicians from inside and outside the LHIN

Number of eConsults Sent by LHIN 2 Requesting Clinicians on OTN eConsult**



^{**}Includes eConsults sent to Specialists inside and outside the LHIN

1.3 Appendix C: LHIN 3 – Waterloo Wellington

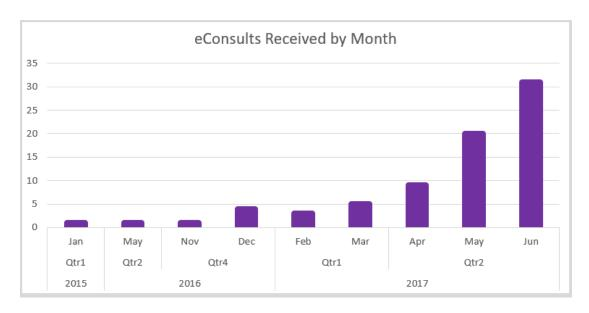
| LHIN 3 - Provincial Product/Service % Penetration | | | | | |
|---|--------------------|--------|--------------------|--|--|
| Product | LHIN 3 Penetration | Change | Ontario Average | | |
| eNotification (Hospitals) | 0% | | 15% | | |
| HRM (Physicians) | 40% | 2% | 30% | | |
| HRM (Hospitals) | 100% | | 79% | | |
| OLIS (Physicians)* | 40% | 5% | 38% | | |

| LHIN 3- Physicians by OntarioMD-Certified Vendor/Service | | | | | |
|--|-------------------------------------|----------|------|-----|-----------------------------|
| OntarioMD Certified Vendor | Physicians Live on Certified EMR | HRM | | | OLIS* Access Through EMR |
| | | Enrolled | Live | | |
| ABELSoft Corporation | 12 | 5 | 5 | 7 | |
| Alpha Global iT Inc. | 2 | 1 | 1 | 3 | |
| Canada Health Systems Inc. | 5 | 3 | 2 | 2 | |
| Indivica Inc. | 2 | 1 | | | |
| OSCAR EMR | 58 | 24 | 24 | 18 | |
| P&P Data Systems Inc. | 36 | 8 | 2 | 3 | |
| QHR Technologies Inc. | 98 | 42 | 39 | 46 | |
| TELUS | 533 | 394 | 385 | 394 | |
| YES Medical Systems | 3 | 1 | 1 | 4 | |
| York-Med Systems Inc. | 6 | | | 4 | |
| Total | 755 | 479 | 459 | 481 | |

^{*}Source: eHealth Ontario

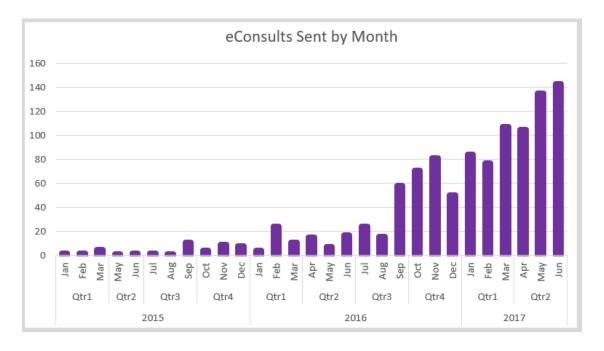


Number of eConsults Received by LHIN 3 Specialists on OTN eConsult*



^{*}Includes eConsults from Requesting Clinicians from inside and outside the LHIN

Number of eConsults Sent by LHIN 3 Requesting Clinicians on OTN eConsult**



^{**}Includes eConsults sent to Specialists inside and outside the LHIN

1.4 Appendix D: LHIN 4 – Hamilton Niagara

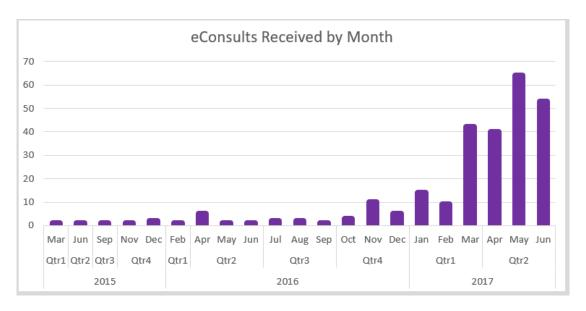
| LHIN 4 - Provincial Product/Service % Penetration | | | | | |
|---|-----|----|-----|--|--|
| Product LHIN 4 Penetration Change Average | | | | | |
| eNotification (Hospitals) | 0% | | 15% | | |
| HRM (Physicians) | 20% | 1% | 30% | | |
| HRM (Hospitals) 90% 79% | | | | | |
| OLIS (Physicians)* | 36% | 0% | 38% | | |

| LHIN 4- Physicians by OntarioMD-Certified Vendor/Service | | | | |
|--|-------------------------------------|----------|------|-----------------------------|
| OntarioMD Certified Vendor | Physicians Live on Certified EMR | HRM | | OLIS* Access Through EMR |
| | | Enrolled | Live | |
| ABELSoft Corporation | 53 | 9 | 9 | 58 |
| Alpha Global iT Inc. | 4 | | | 5 |
| Canada Health Systems Inc. | 17 | 11 | 8 | 12 |
| Indivica Inc. | 16 | 9 | 9 | 2 |
| OSCAR EMR | 258 | 84 | 52 | 106 |
| P&P Data Systems Inc. | 50 | 17 | 10 | 41 |
| QHR Technologies Inc. | 315 | 111 | 105 | 245 |
| TELUS | 660 | 326 | 275 | 528 |
| YES Medical Systems | 2 | | | 2 |
| York-Med Systems Inc. | 17 | 6 | 5 | 15 |
| Total | 1,392 | 573 | 473 | 1,014 |

^{*}Source: eHealth Ontario

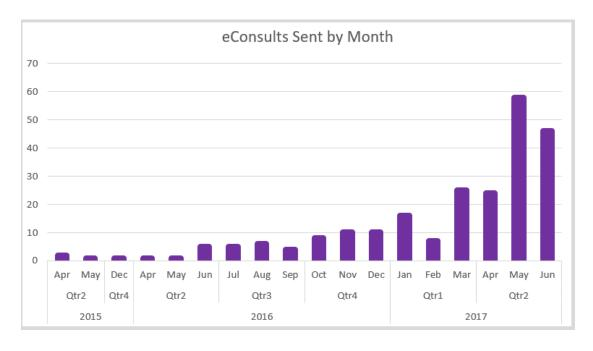


Number of eConsults Received by LHIN 4 Specialists on OTN eConsult*



*Includes eConsults from Requesting Clinicians from inside and outside the LHIN

Number of eConsults Sent by LHIN 4 Requesting Clinicians on OTN eConsult**



^{**}Includes eConsults sent to Specialists inside and outside the LHIN

1.5 Appendix E: LHIN 5 – Central West

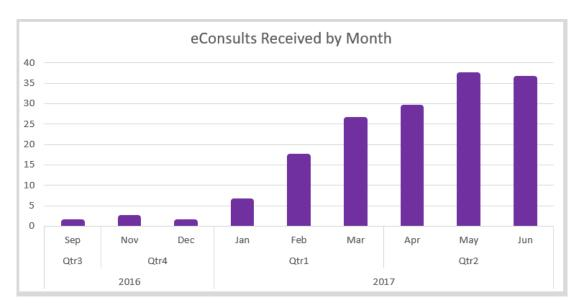
| LHIN 5 - Provincial Product/Service % Penetration | | | | | |
|---|-----|----|-----|--|--|
| Product LHIN 5 Penetration Change Average | | | | | |
| eNotification (Hospitals) | 0% | | 15% | | |
| HRM (Physicians) | 44% | 1% | 30% | | |
| HRM (Hospitals) 100% 79% | | | | | |
| OLIS (Physicians)* | 42% | 0% | 38% | | |

| LHIN 5- Physicians by OntarioMD-Certified Vendor/Service | | | | |
|--|-------------------------------------|----------|------|-----------------------------|
| OntarioMD Certified Vendor | Physicians Live on Certified EMR | HRM | | OLIS* Access Through EMR |
| | | Enrolled | Live | |
| ABELSoft Corporation | 17 | 7 | 7 | 15 |
| Alpha Global iT Inc. | 4 | 3 | 2 | 6 |
| Canada Health Systems Inc. | 50 | 31 | 26 | 35 |
| Indivica Inc. | 35 | 34 | 32 | 8 |
| OSCAR EMR | 201 | 148 | 107 | 51 |
| P&P Data Systems Inc. | 44 | 33 | 27 | 47 |
| QHR Technologies Inc. | 180 | 102 | 100 | 146 |
| TELUS | 190 | 130 | 110 | 154 |
| YES Medical Systems | 2 | | | 2 |
| York-Med Systems Inc. | 1 | | | 1 |
| Total | 724 | 488 | 411 | 465 |

^{*}Source: eHealth Ontario

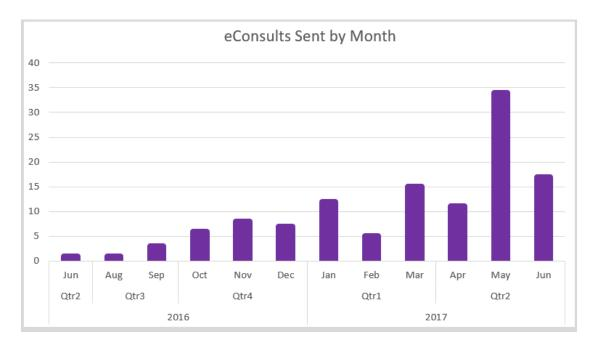






^{*}Includes eConsults from Requesting Clinicians from inside and outside the LHIN

Number of eConsults Sent by LHIN 5 Requesting Clinicians on OTN eConsult**



^{**}Includes eConsults sent to Specialists inside and outside the LHIN

1.6 Appendix F: LHIN 6 – Mississauga Halton

| LHIN 6 - Provincial Product/Service % Penetration | | | | | |
|---|-----|----|-----|--|--|
| Product LHIN 6 Penetration Change Average | | | | | |
| eNotification (Hospitals) | 0% | | 15% | | |
| HRM (Physicians) | 37% | 1% | 30% | | |
| HRM (Hospitals) 100% 79% | | | | | |
| OLIS (Physicians)* | 37% | 0% | 38% | | |

| LHIN 6- Physicians by OntarioMD-Certified Vendor/Service | | | | |
|--|-------------------------------------|----------|------|-----------------------------|
| OntarioMD Certified Vendor | Physicians Live on Certified EMR | HRM | | OLIS* Access Through EMR |
| | | Enrolled | Live | |
| ABELSoft Corporation | 45 | 8 | 6 | 35 |
| Alpha Global iT Inc. | 7 | 1 | 1 | 4 |
| Canada Health Systems Inc. | 24 | 16 | 9 | 28 |
| Indivica Inc. | 12 | 9 | 9 | 1 |
| OSCAR EMR | 279 | 169 | 149 | 88 |
| P&P Data Systems Inc. | 14 | 4 | 1 | 12 |
| QHR Technologies Inc. | 265 | 183 | 172 | 224 |
| TELUS | 436 | 324 | 296 | 328 |
| YES Medical Systems | 2 | 1 | 1 | 2 |
| York-Med Systems Inc. | 4 | | | 4 |
| Total | 1,088 | 716 | 644 | 726 |

^{*}Source: eHealth Ontario

Note: A detailed breakdown for LHIN 6 eConsults sent and received on Champlain BASE eConsult was unavailable at the time this report was produced.



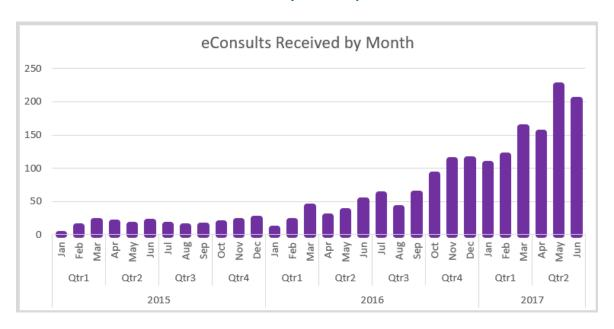
1.7 Appendix G: LHIN 7 – Toronto Central

| LHIN 7 - Provincial Product/Service % Penetration | | | | | |
|---|-----|----|-----|--|--|
| Product LHIN 7 Penetration Change Average | | | | | |
| eNotification (Hospitals) | 26% | 0% | 15% | | |
| HRM (Physicians) | 20% | 1% | 30% | | |
| HRM (Hospitals) | 32% | 0% | 79% | | |
| OLIS (Physicians)* | 26% | 0% | 38% | | |

| LHIN 7- Physicians by OntarioMD-Certified Vendor/Service | | | | |
|--|-------------------------------------|----------|------|-----------------------------|
| OntarioMD Certified Vendor | Physicians Live on Certified EMR | HRM | | OLIS* Access Through EMR |
| | | Enrolled | Live | |
| ABELSoft Corporation | 89 | 35 | 33 | 74 |
| Alpha Global iT Inc. | 18 | 16 | 16 | 20 |
| Canada Health Systems Inc. | 97 | 43 | 39 | 80 |
| Indivica Inc. | 146 | 119 | 95 | 28 |
| OSCAR EMR | 331 | 147 | 82 | 95 |
| P&P Data Systems Inc. | 88 | 25 | 11 | 60 |
| QHR Technologies Inc. | 407 | 210 | 189 | 446 |
| TELUS | 806 | 482 | 349 | 633 |
| YES Medical Systems | 11 | 1 | 1 | 10 |
| York-Med Systems Inc. | 5 | 2 | | 6 |
| Total | 1,998 | 1,080 | 815 | 1,488 |

^{*}Source: eHealth Ontario

Number of eConsults Received by LHIN 7 Specialists on OTN eConsult*



*Includes eConsults from Requesting Clinicians from inside and outside the LHIN

Number of eConsults Sent by LHIN 7 Requesting Clinicians on OTN eConsult**



^{**}Includes eConsults sent to Specialists inside and outside the LHIN



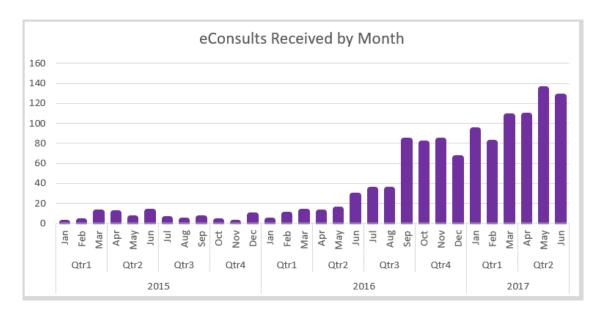
1.8 Appendix H: LHIN 8 – Central

| LHIN 8 - Provincial | | | |
|---------------------------|--------------------|----|-----|
| Product | Ontario Average | | |
| eNotification (Hospitals) | 18% | | 15% |
| HRM (Physicians) | 34% | 1% | 30% |
| HRM (Hospitals) | 100% | _ | 79% |
| OLIS (Physicians)* | 36% | 2% | 38% |

| LHIN 8- Physicians by OntarioMD-Certified Vendor/Service | | | | |
|--|-------------------------------------|----------|------|-----------------------------|
| OntarioMD Certified Vendor | Physicians Live on Certified EMR | HRM | | OLIS* Access Through EMR |
| | | Enrolled | Live | |
| ABELSoft Corporation | 106 | 25 | 25 | 62 |
| Alpha Global iT Inc. | 6 | 5 | 4 | 7 |
| Canada Health Systems Inc. | 39 | 18 | 17 | 38 |
| Indivica Inc. | 100 | 89 | 80 | 26 |
| OSCAR EMR | 285 | 168 | 130 | 92 |
| P&P Data Systems Inc. | 140 | 67 | 37 | 76 |
| QHR Technologies Inc. | 424 | 231 | 218 | 323 |
| TELUS | 645 | 443 | 425 | 466 |
| YES Medical Systems | 11 | 3 | 3 | 10 |
| York-Med Systems Inc. | 16 | 7 | 7 | 13 |
| Total | 1,772 | 1,056 | 946 | 1,113 |

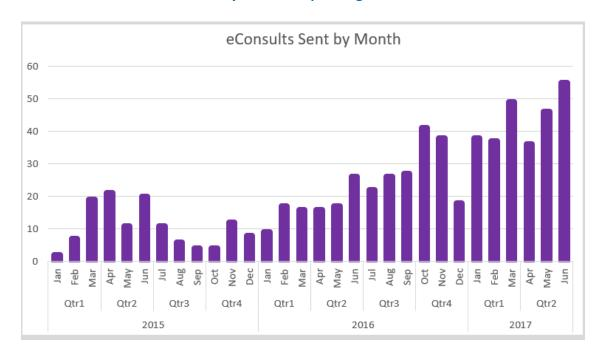
^{*}Source: eHealth Ontario

Number of eConsults Received by LHIN 8 Specialists on OTN eConsult*



*Includes eConsults from Requesting Clinicians from inside and outside the LHIN

Number of eConsults Sent by LHIN 8 Requesting Clinicians on OTN eConsult**



^{**}Includes eConsults sent to Specialists inside and outside the LHIN



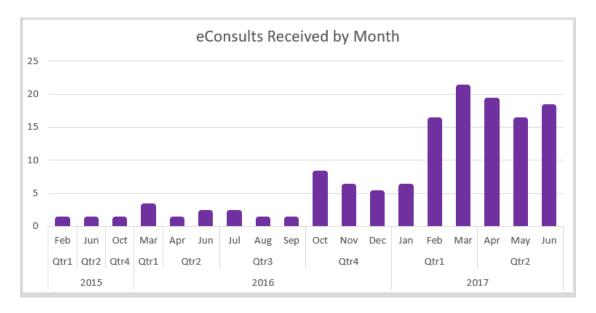
1.9 Appendix I: LHIN 9 – Central East

| LHIN 9 - Provincial Product/Service % Penetration | | | | | |
|---|------|----|-----|--|--|
| Product LHIN 9 Penetration Change Average | | | | | |
| eNotification (Hospitals) | 0% | | 15% | | |
| HRM (Physicians) | 40% | 2% | 30% | | |
| HRM (Hospitals) | 100% | | 79% | | |
| OLIS (Physicians)* | 40% | 4% | 38% | | |

| LHIN 9- Physicians by OntarioMD-Certified Vendor/Service | | | | | |
|--|-------------------------------------|----------|------|-----------------------------|--|
| OntarioMD Certified Vendor | Physicians Live on Certified EMR | HRM | | OLIS* Access Through EMR | |
| | | Enrolled | Live | | |
| ABELSoft Corporation | 49 | 15 | 12 | 29 | |
| Alpha Global iT Inc. | 13 | 5 | 5 | 5 | |
| Canada Health Systems Inc. | 66 | 41 | 35 | 40 | |
| Indivica Inc. | 40 | 34 | 34 | 6 | |
| OSCAR EMR | 220 | 142 | 123 | 94 | |
| P&P Data Systems Inc. | 65 | 15 | 9 | 36 | |
| QHR Technologies Inc. | 312 | 197 | 197 | 211 | |
| TELUS | 593 | 451 | 437 | 464 | |
| YES Medical Systems | 7 | 3 | 3 | 6 | |
| York-Med Systems Inc. | 16 | 6 | 6 | 18 | |
| Total | 1,381 | 909 | 861 | 909 | |

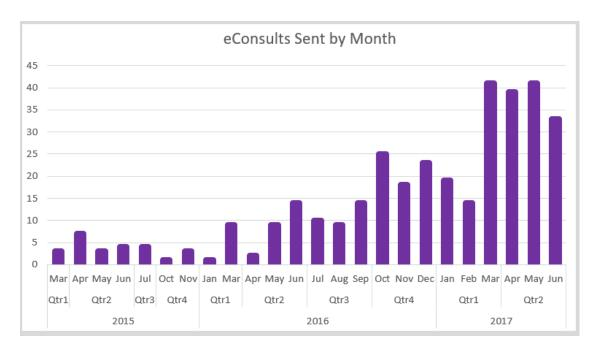
^{*}Source: eHealth Ontario

Number of eConsults Received by LHIN 9 Specialists on OTN eConsult*



*Includes eConsults from Requesting Clinicians from inside and outside the LHIN

Number of eConsults Sent by LHIN 9 Requesting Clinicians on OTN eConsult**



^{**}Includes eConsults sent to Specialists inside and outside the LHIN



1.10 Appendix J: LHIN 10 – South East

| LHIN 10 - Provincial Product/Service % Penetration | | | | | |
|--|------------------------|--------|--------------------|--|--|
| Product | LHIN 10 Penetration | Change | Ontario Average | | |
| eNotification (Hospitals) | 0% | | 15% | | |
| HRM (Physicians) | 34% | 0% | 30% | | |
| HRM (Hospitals) | 100% | | 79% | | |
| OLIS (Physicians)* | 35% | -2% | 38% | | |

| LHIN 10- Physicians by OntarioMD-Certified Vendor/Service | | | | | |
|---|-------------------------------------|----------|------|-----------------------------|--|
| OntarioMD Certified Vendor | Physicians Live on Certified EMR | HRM | | OLIS* Access Through EMR | |
| | | Enrolled | Live | | |
| ABELSoft Corporation | 8 | 2 | 2 | 10 | |
| Alpha Global iT Inc. | | | | | |
| Canada Health Systems Inc. | 1 | | | 4 | |
| Indivica Inc. | 18 | 17 | 12 | 1 | |
| OSCAR EMR | 99 | 77 | 44 | 18 | |
| P&P Data Systems Inc. | 13 | 8 | 8 | 7 | |
| QHR Technologies Inc. | 81 | 51 | 47 | 73 | |
| TELUS | 335 | 239 | 235 | 290 | |
| YES Medical Systems | 1 | 1 | 1 | 1 | |
| York-Med Systems Inc. | 1 | 1 | 1 | 2 | |
| Total | 557 | 396 | 350 | 406 | |

^{*}Source: eHealth Ontario

Number of eConsults Received by LHIN 10 Specialists on OTN eConsult*



*Includes eConsults from Requesting Clinicians from inside and outside the LHIN

Number of eConsults Sent by LHIN 10 Requesting Clinicians on OTN eConsult**



^{**}Includes eConsults sent to Specialists inside and outside the LHIN



1.11 Appendix K: LHIN 11 – Champlain

| LHIN 11 - Provincial Product/Service % Penetration | | | | | |
|--|------------------------|--------|--------------------|--|--|
| Product | LHIN 11 Penetration | Change | Ontario Average | | |
| eNotification (Hospitals) | 19% | | 15% | | |
| HRM (Physicians) | 31% | 2% | 30% | | |
| HRM (Hospitals) | 81% | | 79% | | |
| OLIS (Physicians)* | 36% | 3% | 38% | | |

| LHIN 11- Physicians by OntarioMD-Certified Vendor/Service | | | | | |
|---|-------------------------------------|----------|-----------------------------|-------|--|
| OntarioMD Certified Vendor | Physicians Live on Certified EMR HR | RM | OLIS* Access Through EMR | | |
| | | Enrolled | Live | | |
| ABELSoft Corporation | 31 | 3 | 3 | 33 | |
| Alpha Global iT Inc. | 1 | | | | |
| Canada Health Systems Inc. | 118 | 65 | 63 | 63 | |
| Indivica Inc. | 34 | 29 | 28 | 14 | |
| OSCAR EMR | 212 | 145 | 124 | 96 | |
| P&P Data Systems Inc. | 59 | 45 | 15 | 24 | |
| QHR Technologies Inc. | 248 | 117 | 97 | 234 | |
| TELUS | 1,021 | 651 | 494 | 768 | |
| YES Medical Systems | | | | | |
| York-Med Systems Inc. | 1 | | | 1 | |
| Total | 1,725 | 1,055 | 824 | 1,233 | |

^{*}Source: eHealth Ontario

Note: A detailed breakdown for LHIN 11 eConsults sent and received on Champlain BASE eConsult was unavailable at the time this report was produced.

1.12 Appendix L: LHIN 12 – North Simcoe Muskoka

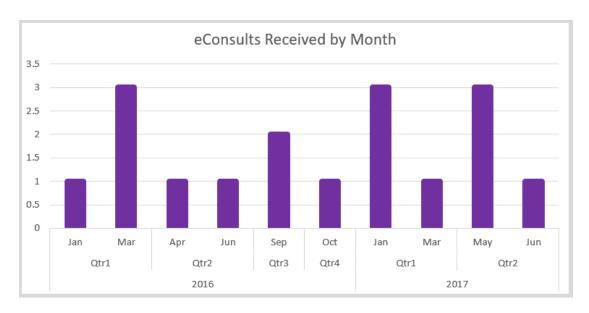
| LHIN 12 - Provincial Product/Service % Penetration | | | | | | |
|--|------------------------|--------|-----------------|--|--|--|
| Product | LHIN 12 Penetration | Change | Ontario Average | | | |
| eNotification (Hospitals) | 17% | | 15% | | | |
| HRM (Physicians) | 51% | 0% | 30% | | | |
| HRM (Hospitals) | 100% | | 79% | | | |
| OLIS (Physicians)* | 49% | -3% | 38% | | | |

| LHIN 12- Physicians by OntarioMD-Certified Vendor/Service | | | | | |
|---|-------------------------------------|----------|------|-----------------------------|--|
| OntarioMD Certified Vendor | Physicians Live on Certified EMR | HRM | | OLIS* Access Through EMR | |
| | | Enrolled | Live | | |
| ABELSoft Corporation | 2 | | | 7 | |
| Alpha Global iT Inc. | 7 | 5 | 5 | 5 | |
| Canada Health Systems Inc. | 2 | | | 1 | |
| Indivica Inc. | | | | | |
| OSCAR EMR | 27 | 13 | 23 | 5 | |
| P&P Data Systems Inc. | 1 | | | | |
| QHR Technologies Inc. | 243 | 188 | 188 | 174 | |
| TELUS | 225 | 183 | 180 | 181 | |
| YES Medical Systems | | · | | | |
| York-Med Systems Inc. | 2 | 1 | 1 | 2 | |
| Total | 509 | 390 | 387 | 375 | |

^{*}Source: eHealth Ontario

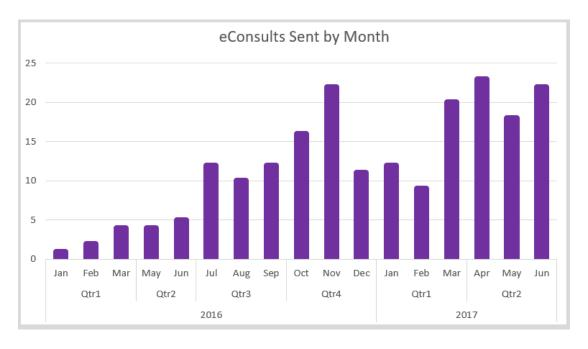






^{*}Includes eConsults from Requesting Clinicians from inside and outside the LHIN

Number of eConsults Sent by LHIN 12 Requesting Clinicians on OTN eConsult**



^{**}Includes eConsults sent to Specialists inside and outside the LHIN

1.13 Appendix M: LHIN 13 – North East

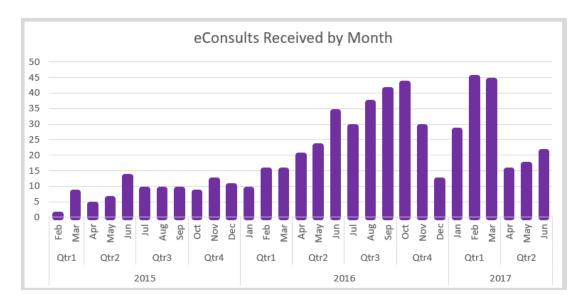
| LHIN 13 - Provincial Product/Service % Penetration | | | | | |
|--|------------------------|--------|--------------------|--|--|
| Product | LHIN 13 Penetration | Change | Ontario Average | | |
| eNotification (Hospitals) | 39% | | 15% | | |
| HRM (Physicians) | 11% | 0% | 30% | | |
| HRM (Hospitals) | 0% | | 79% | | |
| OLIS (Physicians)* | 41% | 1% | 38% | | |

| LHIN 13- Physicians by OntarioMD-Certified Vendor/Service | | | | | |
|---|-------------------------------------|----------|------|-----------------------------|--|
| OntarioMD Certified Vendor | Physicians Live on Certified EMR | ŀ | ·IRM | OLIS* Access Through EMR | |
| | | Enrolled | Live | | |
| ABELSoft Corporation | 9 | 3 | 3 | 7 | |
| Alpha Global iT Inc. | 1 | | | 1 | |
| Canada Health Systems Inc. | 2 | | | 5 | |
| Indivica Inc. | | | | | |
| OSCAR EMR | 32 | 5 | 5 | 6 | |
| P&P Data Systems Inc. | 40 | 3 | 1 | 9 | |
| QHR Technologies Inc. | 79 | 12 | 12 | 86 | |
| TELUS | 313 | 89 | 81 | 290 | |
| YES Medical Systems | | | | | |
| York-Med Systems Inc. | 17 | | | 7 | |
| Total | 493 | 112 | 98 | 411 | |

^{*}Source: eHealth Ontario

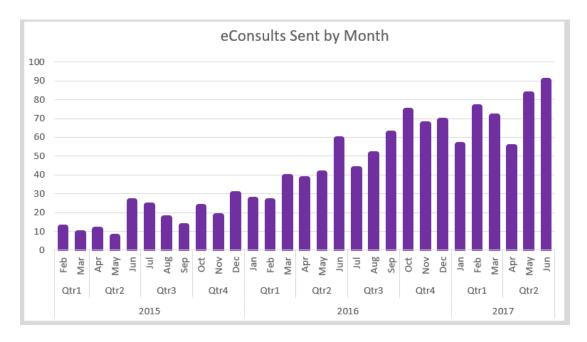


Number of eConsults Received by LHIN 13 Specialists on OTN eConsult*



^{*}Includes eConsults from Requesting Clinicians from inside and outside the LHIN

Number of eConsults Sent by LHIN 13 Requesting Clinicians on OTN eConsult**



^{**}Includes eConsults sent to Specialists inside and outside the LHIN

1.14 Appendix N: LHIN 14 – North West

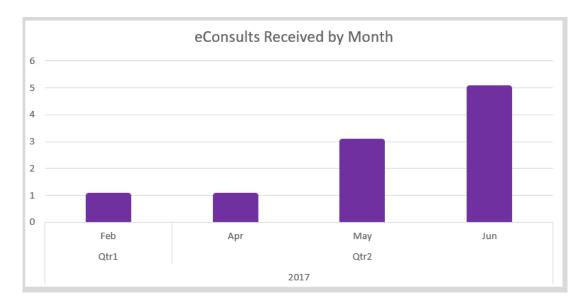
| LHIN 14 - Provincial Product/Service % Penetration | | | | | | |
|--|-----|----|-----|--|--|--|
| Product LHIN 14 Penetration Change Ontario Average | | | | | | |
| eNotification (Hospitals) | 0% | | 15% | | | |
| HRM (Physicians) | 0% | | 30% | | | |
| HRM (Hospitals) | 0% | | 79% | | | |
| OLIS (Physicians)* | 31% | 1% | 38% | | | |

| LHIN 14- Physicians by OntarioMD-Certified Vendor/Service | | | | | |
|---|-------------------------------------|----------|------|-----------------------------|--|
| OntarioMD Certified Vendor | Physicians Live on Certified EMR | HRM | | OLIS* Access Through EMR | |
| | | Enrolled | Live | | |
| ABELSoft Corporation | 7 | | | 7 | |
| Alpha Global iT Inc. | | | | | |
| Canada Health Systems Inc. | 4 | | | 4 | |
| Indivica Inc. | | | | | |
| OSCAR EMR | 45 | | | 1 | |
| P&P Data Systems Inc. | 27 | | | 1 | |
| QHR Technologies Inc. | 44 | | | 52 | |
| TELUS | 145 | | | 82 | |
| YES Medical Systems | | · | | | |
| York-Med Systems Inc. | | | | | |
| Total | 272 | | | 147 | |

^{*}Source: eHealth Ontario

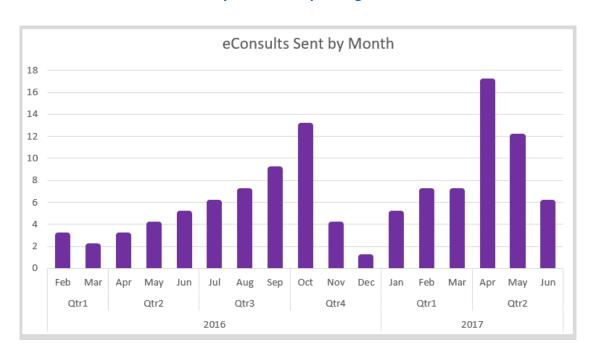






*Includes eConsults from Requesting Clinicians from inside and outside the LHIN

Number of eConsults Sent by LHIN 14 Requesting Clinicians on OTN eConsult**



^{**}Includes eConsults sent to Specialists inside and outside the LHIN